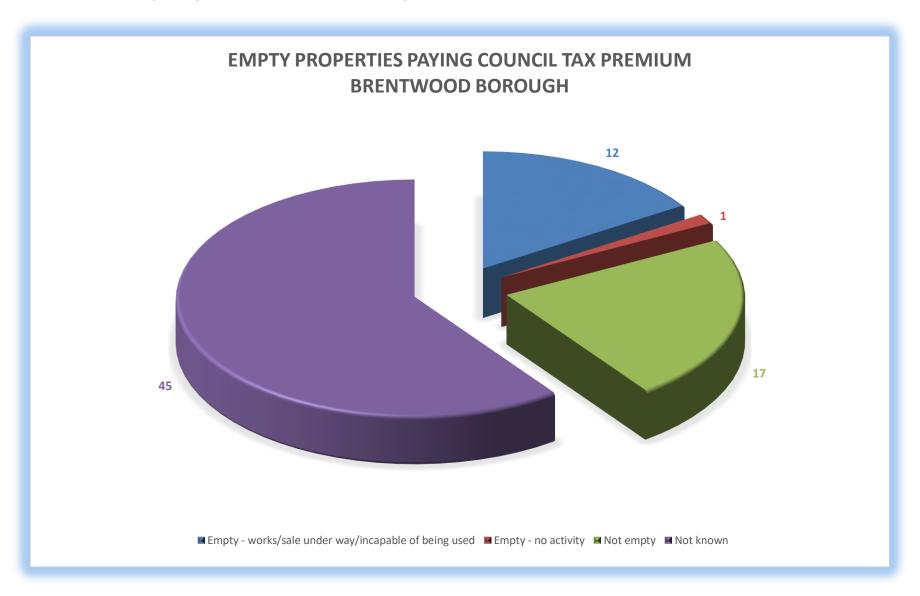
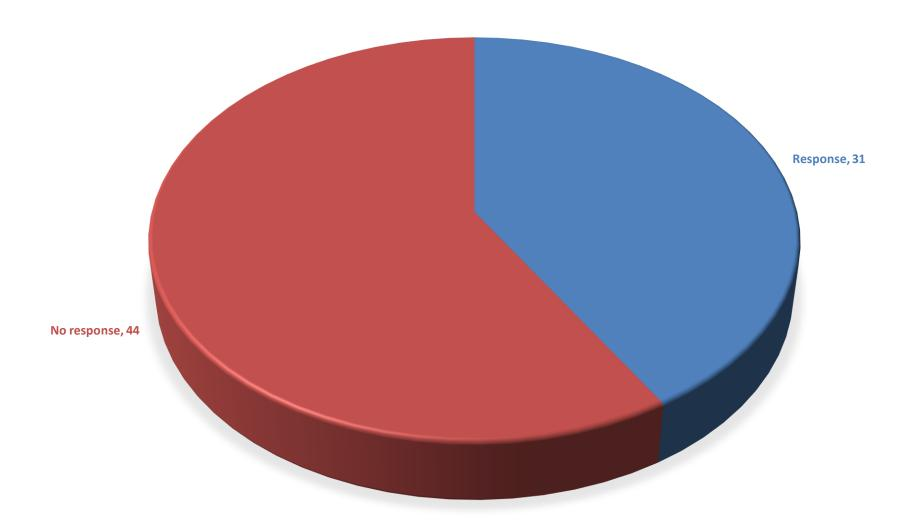
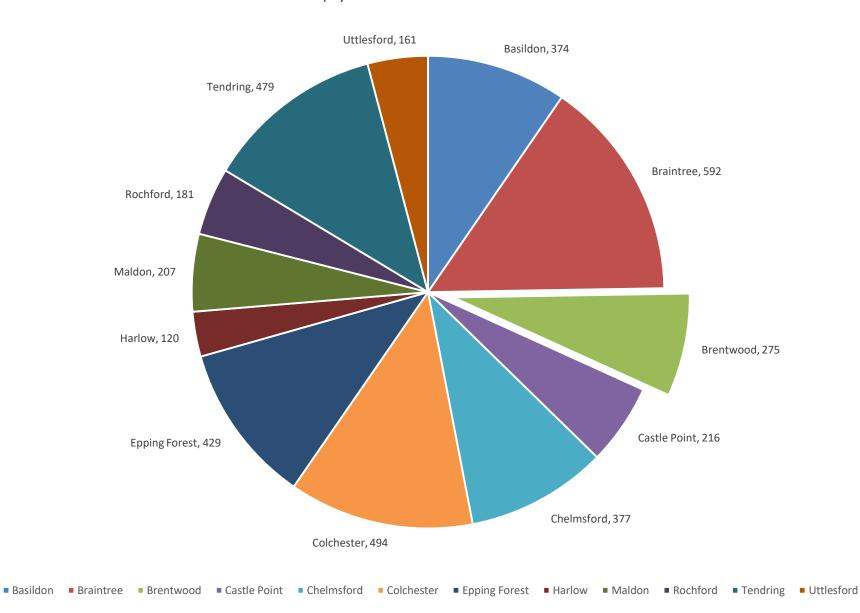
## **Empty Homes Update December 2017**



## RESPONSE TO FIRST CONTACT LETTER



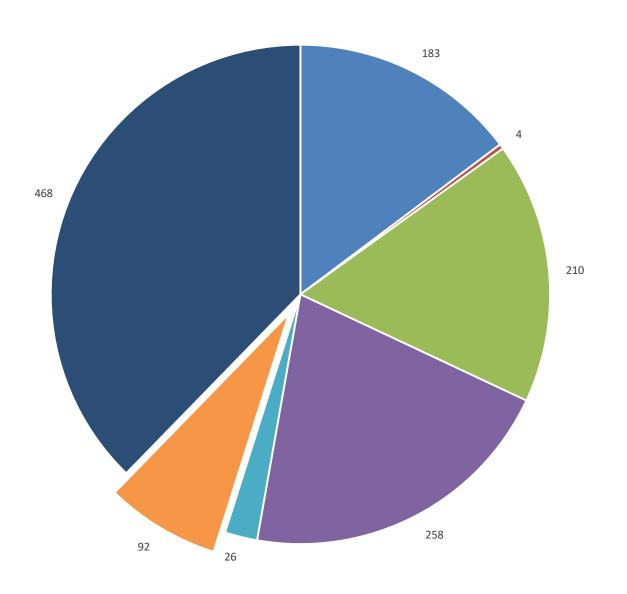
## Empty Homes Essex October 2016



Empty Homes - KPI's															
	Total Empty Properties (.gov data)	Over two years empty	New Identified	by public	of contacts made		of responses	site visits completed	current	Priority property addresses/wards	Repairs /made secure	Sold	Enforced	CPO'd	Not empty
September	275	75	5 0	0	75	. 0	30	13		SH4 WA3 HS2 HC1 HN1 BS 1 IFM1	11	. (	0	C	) 17
·	275									SH4 WA2 HS2 HC1 HN1 BS 1 IFM1	1				
October	2/3	50	, ,			77		_	12	.D3 1 11 WI1	_	•			3
November															
December															
January															
February															
March															
April															
May															
June															
July															
August															



## Empty Homes Data 2017



- B1 Second homes
- BE Second home job related
- C1W Empty home 3 months
- C2 Long Term Empty
- D2 Structural alterations/repairs
- LTE Long term empty levy
- Unclassified